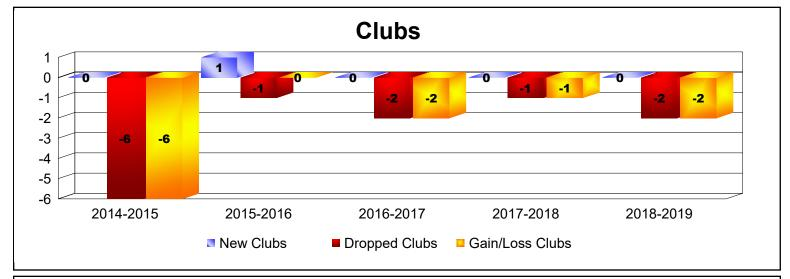
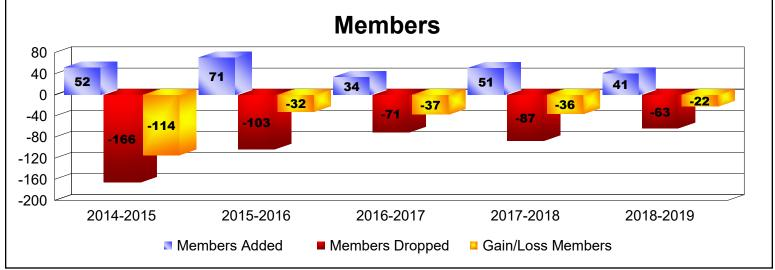
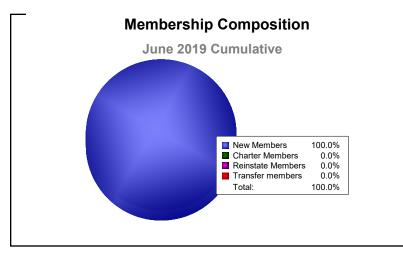
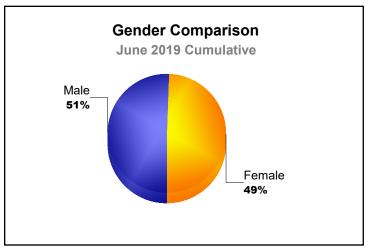
District 130 As of June 2019 Cumulative

Year	New Clubs	Dropped Clubs	Gain/ Loss Clubs	New Members	Charter Members	Reinstate Members	Transfer Members	Total Member Added	Total Members Dropped	Gain/ Loss Members
2014-2015	0	-6	-6	49	1	0	2	52	-166	-114
2015-2016	1	-1	0	47	24	0	0	71	-103	-32
2016-2017	0	-2	-2	33	1	0	0	34	-71	-37
2017-2018	0	-1	-1	33	17	1	0	51	-87	-36
2018-2019	0	-2	-2	41	0	0	0	41	-63	-22
Average	0	-2	-2	41	9	0	0	50	-98	-48









MBR0065 Page 1 of 1 10/23/2019 1:29:21PM